# **ROLL GROOVING MACHINES**

# No more worries about obtaining the perfect groove!

## **LIGHT GROOVE 150DX**

25A - 400A (1" - 16")

For on-site and workshop grooving of 1"- 16" Schedule 10 and, 1"- 12" Schedule 40 steel pipe.

Standard Model: 2" - 6"

Utilises REX's latest technology to minimise cost and improve efficiency. Self-centring head minimises pipe flare and secures the pipe firmly in the machine. Automatic pump and indicator lamp ensure stable grooving. Designed for maximum productivity and lowest cost per groove.

#### High precision machining avoids unwanted flared pipe ends.

Flared pipe ends mean the gasket can't be placed on the coupling, so the job needs to be done all over again. Furthermore, to avoid producing such defects needs great skill in aligning the pipe perfectly. REX' self-centering function means just about anyone can process pipes in a stable manner and with increased efficiency.



#### **Indicator Lamp** The indicator lamp automatically lights up when Automatic Pump grooving is complete so that even a novice can be sure of **RG 150A** achieving the correct groove depth. Roller **Automatic Pump** Roll grooving is different to cut The electric powered pump grooving. was developed specifically for this machine to make accurate Roll grooving is a process by grooving easier. which the pipe is deformed under pressure, which maintains its strength. Numerous reports indicate that roll grooving prevented damage to pipelines RG-150A during the 1995 Kobe Earthquake, 341074 Japan. **Hand Pump**

#### **Standard Accessories:**

Tool box, Spirit level, Spanner, T-wrench, Grease 341133: Roller Set 2"- 6"(Sch.10 - 40), 341125 Spacer 1"- 6"

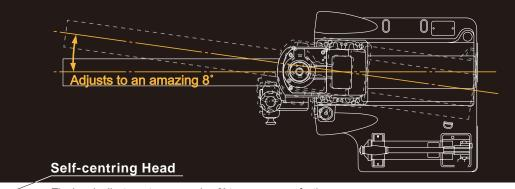
Code No.	Model	Volatage(V)	Pump	Weight	Remarks
341071	RG-150A	220-230V 50Hz	Auto	85kg	
341074	RG-150A	220-230V 50Hz	Auto	85kg	CE with footswitch
341075	RG-150A	110V 50Hz	Auto	85kg	CE with footswitch
341080	RG-150	220-230V 50/60Hz	Hand	75ka	

\* Pipe support optional

Working Capacity (in)	1-16 Sch. 10 steel pipe 1-12 Sch. 40 steel pipe
Motor	700W Series Motor
Rotation speed(rpm)	49(unloaded)
Dimensions(mm)	D685 × W490 × H625



# GROOVERS

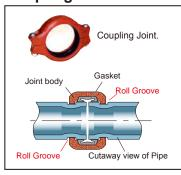




Raise the red knob on the head lock pin to release the self-centering head.

The head adjusts up to an amazing 8° to ensure a perfectly centred groove every time. The carrying handles also serve as guides to make setting pipes easier.

## **Coupling Joint**





Guide roller prevents the pipe from detaching and eliminates vibration, so there's no need to place your hand on the pipe.

# Easy grooving with a threading machine.

# PORTABLE GROOVER H

25A - 400A (1" - 16")

RG-RH unit provides 16" grooving (Schedule 10) and Schedule 40 grooving up to 12".

Standard Model: 2" - 6'

- · Compact, light weight, powerful, and large capacity!
- · Easy to mount on your threading machine.
- · Easy operation with guide roller means there is no need to put your hand on the pipe.

· Incredibly light handle with hydraulic cylinder.



No need to remove carriage, reamer or Die-head




Hydraulic Cylinder





Simple mount kit (option) provides adaptability to Rex 2", 3", 4" threading machines and #300.



#### **Standard Accessories:**

341133 Roller Set 2"- 6" (Sch. 10 - 40) 341125 Spacer 1"- 6" (Mount Kit not included)

Code No.	341506
Model	RG-RH
Working Capacity (in.)	1 - 16 Sch. 10 steel pipe
	1 - 12 Sch. 40 steel pipe
Dimensions (D×W×H) mm	272 × 478 × 385*
Weight (kg)	35.5

<sup>\*</sup> Excluding connecting shaft and pump handle

# **GROOVERS**

# PORTABLE GROOVER M/S

25A - 150A (1" - 6")

Just attach to a REX pipe threading machine for fast, easy grooving.

- · Anti-slipping device enables safe, efficient processing.
- · Groove depth easily adjusted.

· Special power booster facilitates





# For Steel Pipe

# **Portable Groover M**



- · Makes grooves on 1" to 6" Schedule 10 and 1" to 3" Schedule 40 steel pipes.
- Easily attached to REX N50A, R50A, P50A, NP50A, FP50A, FR50A, N80A, S80A, NP80A, N100A, #300 or 300 Compact.
- · Like the Light Groove 150DX, groove depth is easily adjusted. Power mechanism enables grooving with minimal force.
- $\cdot \ \text{Compact, lightweight, excellent durability.}$
- · Mount the groover on any of the machines simply by replacing the mount base (5 types available).

#### Standard accessories :

Mount base (Except RG-R0) 1 pc, Connecting shaft 1 pc, Socket head cap screw (M8×25) 4 pcs, Spring washer (8mm) 4 pcs, Hex key 3, 4, 5, 6 mm, Grease, Tool box

# For Stainless Steel Pipe

# **Portable Groover S**







Precise grooving with special rollers

Code No.	Model	Applicable machine	Working Capacity	Weight (kg)
341505	RG-R0	No Mount Base		12.0
341501	RG-R1	N50A, R50A, P50A, NP50A, FP50A, FR50A	1" - 6" Sch. 10 - 20 1" - 3" Sch. 10 - 40	
341502	RG-R2	N80A, S80A, NP80A	Standard Model For 2" - 6" Sch. 10 - 20	14.5
-	RG-R3	N100A	2" - 3" Sch. 10 - 40	14.5
341503	RG-E1	#300	(Roller set 341558)	
341504	RG-E2	300 Compact		
341631	RG-S1	No Mount Base	Stainless Steel Pipe 30-150Su, 1" - 6" : Sch. 5S Standard Model S1- 30-50Su, 1"-1½" : Sch. 5S	10.0
341632	RG-S2	No Mount Base	(Roller set 341635) S2- 60 -150Su, 2"-6" : Sch. 5S (Roller set 341636)	. 3.0

## Combined Motor and Groover Set FPG150M

25A - 150A (1" - 6")

Standard Model: 2" - 6"

Rex provides a great combination!



· FPG150M is a combined motor unit and Portable Groover M (RG-R0+M-R1).

Code No.	Model	Voltage	Groover	Weight (kg)
341327	FPG150M CE 230V	230 V	RG-R1	55.0

# **GROOVERS**

## **Roller Set**

# Standard Optional 341133 341112 341113 341111 341137 341136 Roller Set 2"- 6" Main Shaft 1"- 1½" Roller Set 7"- 12" Roller Set 8"- 12" Roller Set 10"- 12" Roller Set 14"- 16"

# Spacer (Groove Depth Gauge)





341560



Pipe support for Portable Groover 341618





#### **Accessories for Groovers**

341555

Accessor	les for Groovers			34	11102
Code No	Description	Light Groove	Portable Groover H	Portable Groover M	Portable Groover S
341111	Roller Set 8"-12" (8": Sch. 10 - 40,10"-12": Sch. 10 - 30)	•	•		
341112	Main Shaft For Roller 1"-1½" (150DX)	•			
341141	Main Shaft For Roller 1"-1½" (RG-RH)		•		
341113**	Roller Set 1"-11/2" (Sch. 10 - 40)	•	•		
341133	Roller Set 2"- 6" (Sch. 10 - 40)	•*	•*		
341137	Roller Set 10"-12" (Sch. 40)	•	•		
341136	Roller Set 14"-16" (Sch. 10) (150DX)	•			
341138	Roller Set 14"-16" (Sch. 10) (RG-RH)		•		
341118	Roller Set SUS 30 - 50Su 1" - 1½": Sch. 5S - 10S	•	•		
341119	Roller Set SUS 60 - 80Su 2" - 3": Sch. 5S - 10S	•	•		
341120	Roller Set SUS 100 - 150Su 4" - 6": Sch. 5S - 10S	•	•		
341551	Roller Set 1" (Sch. 10 - 40)			•	
341552	Roller Set 11/4 - 11/2" (Sch. 10 - 40)			•	
341554	Mount Base R1 REX50A Machine			•	•
341555	Mount Base R2 REX80A Machine			•	•
341556	Mount Base E1 #300			•	•
341557	Mount Base E2 #300 Compact			•	•
341558	Roller Set 2" - 6" (2" - 3": Sch. 10 - 40, 31/2" - 6": Sch. 10 - 20)			•*	
341559	Mount Base R3 REX N100A Machine			•	•
341560	Mount Kit M-HR1 REX 50A Machine		•		
341561	Mount Kit M-HR2 REX 80A Machine		•		
341562	Mount Kit M-HR3 REX N100A Machine		•		
341563	Mount Kit M-HE1 #300		•		
341618	Pipe support for Portable Groover			•	•
341635	Roller Set 30-50 Su				•*S1
341636	Roller Set 60-150 Su				●*S2
341180	Spacer 30-150 Su				•*
341124	Spacer 8" - 12"	•	•		
341125	Spacer 1" - 6"	•*	•*		
341121	GV Gauge 1"	•	•	•	
341122	GV Gauge 11/4"	•	•	•	
341123	GV Gauge 1½"	•	•	•	
341126	GV Gauge 2"	•	•	•	
341127	GV Gauge 2½"	•	•	•	
341128	GV Gauge 3"	•	•	•	
341129	GV Gauge 4"	•	•	•	
341130	GV Gauge 5"	•	•	•	
341131	GV Gauge 6"	•	•	•	
341132	Circumference GV Gauge	•	•	•	•

<sup>\*\*</sup> to be set with Main shaft 341112 or 341141

<sup>\*</sup> Standard Equipment

# **CORDLESS FLARE**

RF20SII 1/4" - 3/4"

# Improved Performance and Ease of Handling!



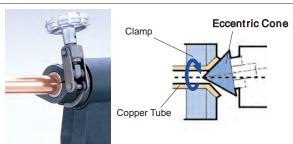
# **Standard Accessories**



Power cord \* Depends on specification

424941

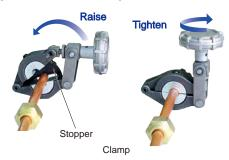
#### **Eccentric Cone**



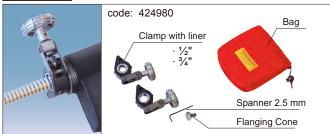
The eccentric cone moves forward with a rotary motion to gradually push and expand the inner diameter of the copper tube. The forward movement of the cone is then stopped by the clutch, which activates at a predetermined pressure. The flared surface of the copper tube is given a clean finish by the cone's rotary motion.

#### **One-Action Mechanism**

The clamped position of the copper tube is fixed using a stopper, eliminating unevenness when flaring.



#### Option Flanging tool set changes RF20S to RT20S



# **Specifications**

Charger

(10.8 V)

Applicable Tube : Copper Tubes (O-type, OL-type) JIS H3300 C1220T

Applicable Tube Size : 1/4", 3/8", 1/2", 5/8" \*, 3/4"

Flare Type : Supports Class 2 refrigerant (Supports R-410A) Dimensions (LxWxH) mm : 108 x 72 x 225 (108 x 72 x 261 with battery)

Time for flaring : About 5 seconds

Flaring method : Revolving eccentric cone under stable pressure Revolution speed : 280 rpm

Motor : DC motor

: 10.8 V Li-ion (424982) Battery

Code No.	Model	Voltage	Weight (kg)		
		(V)	Body	with Battery	
	424911	RF20SII	100	1.135	1.320
	424941	RF20SII	220	1.133	1.320

## **Accessories**

Code No.	Model
424981	RF20SC Lithium-ion Charger AC 100-240V KC
424961	RF20SC Lithium-ion Charger AC 100-240V A-plug
424985	RF20SC Lithium-ion Charger AC 100-240V C-plug
424950	Clamp without Liner for RF20S
424850	Liner 1/4" (6.35 mm)
424852	Liner %" (9.52 mm)
424853	Liner ½" (12.70 mm)
424854	Liner %" (15.88 mm)
424855	Liner ¾" (19.05 mm)
424980	Flanging Tool Set
471991	Scraper
471992	Blade for Scraper 10 pcs Set
424956	Charger 100V for 9.6V NiCd Battery (for RF20N)
424960	Charger 220-230V for 9.6V NiCd Battery (for RF20N)
424894	Clamp with Flaring Bar (¼", ¾", ½")
424890	Hook

#### **Battery Specifications**

Capacity (mAh) Charging time (min) 60 (approx) Charges/Discharges 500 times : L60 x W54 x H85 Dimensions (mm)

Code No.	Туре	Output Voltage (V)	Weight (g)
424987	RF20SB Li-ion Battery	10.8	185

#### **Charger Specifications**

Charging time (min) 60 (approx)

Dimensions (mm) : L146 x W109 x H61

Code No.	Battery Type	Input Power Supply	Weight (g)	
424985	RF20SC Lithium-ion Charger	AC 100-240 V C-plug	335	

# **CORDLESS FLANGE**

RT20SII 1/2" - 3/4"

# Auto-flanging in 5 seconds! (1/2" - 3/4" stainless flexible tube)



# **Specifications**

Applicable tube : M -13 (½") (16.8 mm), M -15 (¾") (20.0 mm)

Number of flanges : 2 or 3 ridges Time for flanging : About 5 seconds

Flanging method : Revolving eccentric cone under stable pressure

Revolution speed : 280 rpm Motor : DC motor

Battery : 10.8 V Li-ion (424982)

Standard accessories: Charger (424985), Clamps with Liner (1/2", 3/4"),

Hex key (2.5 mm), Carrying Case

Code No.	Model	Voltage	Weight (kg)		
Code No.		(V)	Body	with Battery	
424978	RT20SII	220	1.135	1.320	

## **Optional Accessories**

Code No.	Model
424975	Clamp without Liner for RT20S
424777	Liner ½" (16.8 mm)
424778	Liner 3/4" (20.0 mm)

# STAINLESS FLEXIBLE TUBE

M-13, M-15

# Made of stainless steel SUS316L: strong and corrosion resistant.





Code No.	Model	Contents
170713	M-13	10 m roll / package
170715	M-15	10 m roll / package

# FLEXIBLE TUBE CUTTER / STRIPPER

8A - 32A

#### Prevents over feeding - safe, easy, and quick to use!

## CLICK 25N

1713F5

8A-25A

The sound and feel of clicks inside the knob greatly reduce burrs at tube edge.



#### 25N

1713F3

8A-25A

**MINI 32N** 

1713F4

8A-32A





Cuts 8-32A (nominal size) tube, despite its light and compact body

- · Plastic and polyurethane rollers enable smooth cutting with less twisting of external vinyl coat.
- · Cuts stainless steel flexible tube precisely with fewer burrs and dents.
- · Spare blade included as standard. (25N, CLICK25N only)

#### FLEXIBLE TUBE CUTTER / STRIPPER

Code No.	Model	Applicable sizes (A)	Weight (g)
1713F3	Flexible Tube Cutter 25N	8 - 25	245
1713F4	Flexible Tube Cutter MINI32N	8 - 32	220
1713F5	Flexible Tube Cutter CLICK 25N	8 - 25	255
424200	Cutter Wheel 20 for 1703F2*	-	23
1703F7	Cutter Wheel 25/32 for		-
1702FS	Stripper	8 - 32	80
170205	Blade for Stripper	-	-

<sup>\*</sup> previous model

# **G-LINE SCOPE R2820**

# wide a same a sa

# Introducing the new $\varphi$ 28 camera head camera with an amazing 2 million pixels!

# **Special Features**

- Resolution 1920x1080 approximately 2 million pixels (Full HD)
- Adopts a large touch panel 5-inch monitor
- Swing monitor (up and down, left and right)
   Added the ability to rotate from side to side instead of just raising it up and down.
- Built-in lithium ion battery
  Can be used for 3.5 hours with 2.5H charging (standard value)
- Digital 3x tool

**GLS-R2820** 

- Screen flip function
- Can be placed vertically or horizontally
- With distance display function
- Cable trimming can be corrected







GLS-R2820 44R010

Cable length 20m monitor rotates


Skid 75

440371

-	77.9
Code No.	Model
440371	Skid 75 for GLS-R2820

#### Pixel count comparison

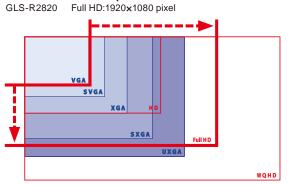
GLS2820 GLS-R2820 300,000 pixels 2 million pixels



#### Image size comparison

The size became so large when I imported it to my computer.

GLS2820 VGA:640×480 pixel



7	440314	Easy to carry
Code number		44R010
Product / Mode	el	G-Line Scope R2820
	Applicable pipe diameter	Ф30mm - Ф110mm
	Flexibility	Capable of passing through two 90° elbows (>Ф40mm)
Camera Head	External Dimensions	Ф28mm × 39mm
	Waterproofing	Waterproof structure conforms to JIS-IP68 Waterproof to 20m
	Illumination	White LEDs (10)
Lens	Angle of view (air angle of view)	150°
	Diameter / Length	Ф6.6mm / 20m
	Sheath	HDPE
Camera Cable	Elastic body	Ф2.5mm FRP rod
	Minimum bend radius	R100 (at normal temperatures)
Camera	Imaging device	2,000,000 pixels C-MOS
	Weight	4.9kg ±0.2kg
Body	Dimensions	W: 280mm D: 195mm (with monitor folded) H: 355mm (including handle)
	Display device	5" TFT LCD colour monitor
LCD Monitor	Number of display dots	800 × 480 (WVGA)
	Still image recording /playback	Still images can be recorded and played back using JPEG format.
	File format	Video : mp4
Data storage	Data storage medium	micro SD Card (CLASS10 or higher)
format	Distance meter	Cable pull-out length can be displayed in the range of 0 to 20m (distance can be reset) error approximately ±5%
	Detection method	Detected by cable drum rotation speed
	Screen display	Display each status on screen (date and time, distance display, battery status)
	TV System	NTSC
Video output	White balance	Fixed
	Video output	HDMI
Power supply	Input	USB TYPE-C connector DC5V3.0A
Built-in battery	Туре	Lithium-ion battery AC 100V-240V 50/60 Hz
Operating	Performance guarantee	Temperature : 0°C to+40°C Humidity : 30-90%Rh (non-condensing)
temperature	Guaranteed operation	Temperature : -10°C to+45°C Humidity : 30-90%Rh (non-condensing)
Carrying case	Dimensions	440(W) × 300(D) × 315(H) mm
Carrying case	Weight	Approx. 3.5kg
		+A ' OD I - I I I I I

<sup>\*</sup>A microSD card adapter is included.

8.5

# PLASTIC PIPE TOOLS

# **Plastic Pipe Cutter**

# Hyper Saw XS150S / Cutter Guide



	Model	Applicable pipe (mm)	Weight (kg)	
	Hyper Saw XS150S 220V	89 - 216	3.9	
	Plastic Pipe Cutter Guide SV200	09-210	5.0	
Ī	Plastic Pipe Cutter Guide SV250	89 - 250	7.0	

#### Saw Blade for Plastic Pipe

314052 Plastic Pipe Cutter Guide SV355

380160 381500

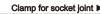
314051

Code No.	Model	Applicable pipe (mm)
381555	Saw Blade for Rex Hyper Saw No. 25	89 - 216
314055	Saw Blade 450 for Plastic Pipe	89 - 250
314056	Saw Blade 480 for Plastic Pipe	89 - 355

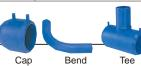
Double insulation

# Plastic Pipe tool Multi-clamp

4. Variation of Clamping







50 - 200

89 mm - 355 mm

89 - 355



- Chain clamp allows for wide range of applicable sizes.
   100: nominal size 50, 75, 100
   200: nominal size 100, 150, 200
- 2. Easy angle adjustment: 32 teeth on clutch for angle adjustment.
- 3. Clamp knob for easy fastening.
  - Large clamp knob and built-in screw improves maintenance.
- 4. 4-way clamp setting.
  - 4 ways of setting: upper, lower, outside and inside.

Code No.	Model	Applicable Size (Nominal)	Applicable joint
314041	100-II Multi Clamp	50 - 65 - 75 - 100	Socket, Bend, T-type, Single socket (S.S.) straight, S.S. bend, S.S. Tee
314042	200-II Multi Clamp	100 - 125 - 150 - 200	S.S. bend, S.S. Tee

# **SHUT-OFF TOOL 50, 75, 100**

Before

setting



After

after use







25 - 100

310488 3

310493

310495 311400

Code No.	Model	Applicable Size (Nominal)
310488	Shut-off Tool 50-II	25 - 50
310493	Hydraulic Shut-off Tool 75	25 - 75
311400	Hydraulic Shut-off Tool 100 for Gas	50 - 100
314200	Hydraulic Shut-off Tool 100 for Water	50 - 100
310495	Hydraulic Pump for SoT.100	-
310496	Hydraulic Pump Hose for SoT.100	-

# PE PIPE SCRAPER / PE Pipe Scraper

314200



scraping

Code No.	Model	Applicable pipe size (Nominal)
314140	Scraper AW20	20
314141	Scraper AW25 / Gas25	25
314142	Scraper AW30 / Gas30	30
314143	Scraper AW40 / Gas40	40
314144	Scraper AW50 / Gas50	50
314145	Scraper AW75 / Gas75	75
314153	Scraper JW50	50
314154	Scraper JW75	75
314165	Scraper Joint	-
314160	Scraper Blade 20	20
314161	Scraper Blade 25-40	25 - 40
314162	Scraper Blade 50-75	50 - 75

# High-efficiency Oxygen Solution System

**High-efficiency Oxygen Solution System** 



Provides high density oxygenated water produced in a tank, instead of direct aeration in a pool

The ultimate solution for improving water quality in aquaculture farms

#### **Special Features**

- · The oxygen solution is about 5 times greater than in the natural state (internal data)
- · Accelerates growth of aquatic life, with less cost
- · Control system with warning lamp
- · Removes nitrogen
- · Resin body protects from corrosion by sea water or copper ion water.













Code	403502 (403503)	403504 (403505)	403506 (403507)	403508 (403509)
Model	RS-10	RS-20	RS-30	RS-50
Recommended discharge rate (L/min)	120	400	700	900
Power consumption (W/kw)	905 (0.75)	2760 (2.2)	4580 (3.7)	7000 (5.5)
Rated current (A)	3.7	10.2	17.2	25.3
Motor	3-phase AC 200V 50Hz (60Hz)			
Dimensions (mm)	W740 x D740 x H1853	W915 x D915 x H2114	W915 x D915 x H1989	W1120 x D1190 x H1885
Weight (kg)	190	258	285	340

#### Oxygen generator RSN-15L



# Control system equipped with warning lamp for safe operation

Oxygen generator RSN-15L 403010 / 403015

Code No.	403010 (403015)
Dimensions (mm)	W1300 x D650 x H1300
Weight (kg)	230
Motor	3-phase AC 200V 50Hz (60Hz)
Power consumption	1506W
O <sub>2</sub> flow pressure	0.06MPa - 0.1MPa
O <sub>2</sub> flow rate	1 - 7L x 2 (Total 14L)
O <sub>2</sub> density	70 - 93%
Ambient temperature	5 - 40°C
Ambient moisture	80% or less
Noise rate	50db (2m away)

<sup>\*</sup> O<sub>2</sub> flow rate is adjustable.

#### Micro-bubbler RV-007

# Clogging indication tube safeguards a steady water flow



Micro-bubbler RV-007 403500

Code No.	403501 (403500)
Dimensions (mm)	W460 x D850 x H540
Weight (kg)	28
Motor	3-phase AC 200V 50Hz(60Hz)
Power consumption	1500W
Rated current	7.1A (7.3A)